Handy Manual Pulse Generator

HC1 Series





Outline

HC1 is the most compact model of all our MPG series, developed for usage in numerous industrial areas.

Features

- Compact, thin-line and lightweight (26mm)
- Axis/Multiplication selection can be set according to customers' requirement
- Sealed structured box
- RoHS compliant (box/cord)
- Exclusive easy-to-attach holder as a standard accessory
- Rubber magnet for option
- Logo can be printed on the wheel cover

Specifications

| 1. Body | | |
|-----------------------|-----------------------------------|--|
| Dimension | 124×73×26(mm)* | |
| LED Visible Indicator | DC24V Green | |
| Noise Immunity | EN50082-2 compliant | |
| Other Features | Logo available on the wheel cover | |

^{*} excluding hook, switch and knob

| 2. Mechanical specifications | |
|------------------------------|--|
| 2.1 Rotary Encoder Unit | |

^{*} See RE45B page for details

| 2.2 Selector | Switches |
|--------------|----------|

^{*} See MR8A/MR8C page for details

| 3. Environmental specifications | | |
|---------------------------------|--|--|
| Operating temperature | $^{-10}$ °C $^{-160}$ °C $^{-140}$ F | |
| Storage temperature | $^{-40}$ °C $^{-}$ $^{+70}$ °C $^{-}$ 158 F | |

| 4. Curl/Stra | 4. Curl/Straight Cords | |
|------------------|---|--|
| Curl Cord | 19/25-conductor shielded cable 19-conductor: select from 2m, 3m, 4m, 5m 25-conductor: select from 3m, 5m (We will select either 19 or 25-conductor in accordance with required functions) For further details, please see the catalogues for curl cords | |
| Straight Cord | Also available | |

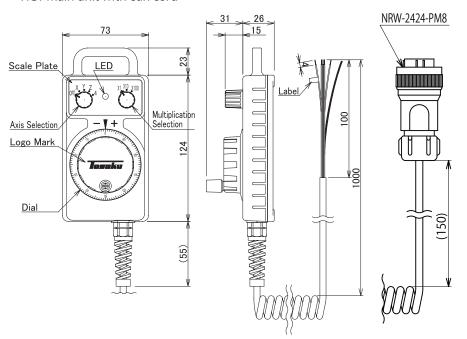
| 5. Connector Unit | | |
|-------------------|--|--|
| Connector | Waterproofed connector to be attached on the end of the cord optionally provided | |

Warranty

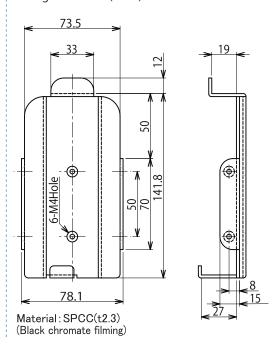
• 1 year from the date of shipment.

Dimensions (mm)

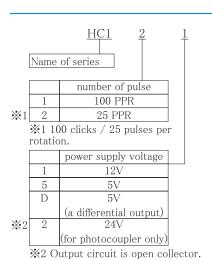
HC1 main unit with curl cord



Original Holder(THA)



Part Number Designation



Optional selector switch

none selection switch

**6 03 Digital code switch

(Gray code 30° type)

**6 The starting position of a cordswith is 0, and the step angle is 30°.

**5 Options of connectors

0 without connector

1 With a male side connector

0 without connector
1 With a male side connector
2 With a male & a female side conector
9 With a specification connector

35 In case nothing specified, there will be no connector attached.

| ※ 4 | | Curl Cord | |
|------------|---|--------------------|--|
| | 1 | With 2m curl cord* | |
| | 2 | With 3m curl cord | |
| | 3 | With 5m curl cord | |
| | 4 | With 4m curl cord* | |

%4 Tosoku choose the number of cables by the function. *19 conductors only

| | Logo Mark on Dial | |
|---|----------------------------|--|
| В | With TOSOKU Logo Mark | |
| С | With No Logo Mark | |
| D | With a specified Logo Mark | |

| ※ 3 | | Axial Select Description | Magnification Select Description |
|------------|---|--------------------------|----------------------------------|
| | А | OFF X Y Z 4 | ×1 ×10 ×100 |
| | В | OFF X Y Z 4 5 | ×1 ×10 ×100 |
| | С | OFF X Y Z 4 5 6 | $\times 1 \times 10 \times 100$ |
| | D | OFF X Y Z 4 5 6 7 | $\times 1 \times 10 \times 100$ |
| | Е | OFF X Y Z 4 5 6 7 8 | ×1 ×10 ×100 |
| | F | OFF X Y | $\times 1 \times 10 \times 100$ |
| | G | OFF X Y Z | ×1 ×10 ×100 |
| | Н | X Y | $\times 1 \times 10 \times 100$ |
| | J | X Y Z | ×1 ×10 ×100 |
| | K | X Y Z 4 | $\times 1 \times 10 \times 100$ |
| | L | X Y Z 4 5 | $\times 1 \times 10 \times 100$ |
| | M | X Y Z 4 5 6 | $\times 1 \times 10 \times 100$ |
| | N | X Y Z 4 5 6 7 | $\times 1 \times 10 \times 100$ |
| | Р | X Y Z 4 5 6 7 8 | $\times 1 \times 10 \times 100$ |

- $\bigstar \text{HC}115$ is for FANAC NC equipment.
- ★HC121 is for MITSUBISHI NC equipment. (MELDAS)

³ Description other than above is available upon reqest.